The Radiological Physics Center's Experience with IMRT



RSNA
December 2, 2008
Geoffrey S. Ibbott, Ph.D.



Acknowledgements

 RPC Staff, especially Andrea Molineu, Paola Alvarez, Jessica Lowenstein, Joye Roll and David Followill



 Supported by PHS grants CA10953 and CA81647 awarded by the NCI, DHHS.



Purposes of Credentialing for IMRT Clinical Trials

- Education
- Evaluate ability to deliver dose
- Improve understanding of protocol
- Reduce deviation rate




General Credentialing Process

- Previous patients treated with technique
- Facility Questionnaire
- Knowledge Assessment Questionnaire
- Benchmark case or phantom
- Electronic data submission
- RPC QA & dosimetry review
- Clinical review by radiation oncologist

Feedback to Institution





Pelvis (10)



Thorax (15)



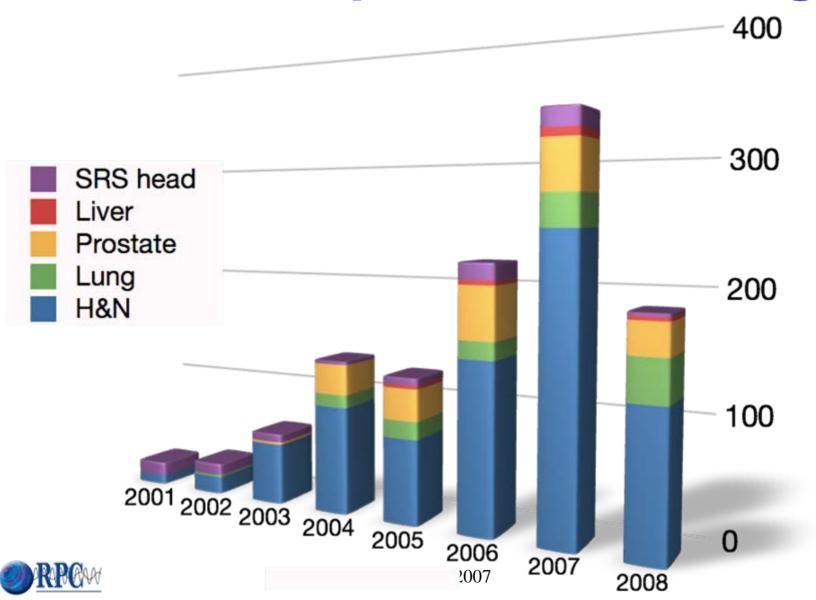
H&N IMRT (31)



Liver (2)

SRS Head (4)


Number of phantom mailings



IMRT Credentialing

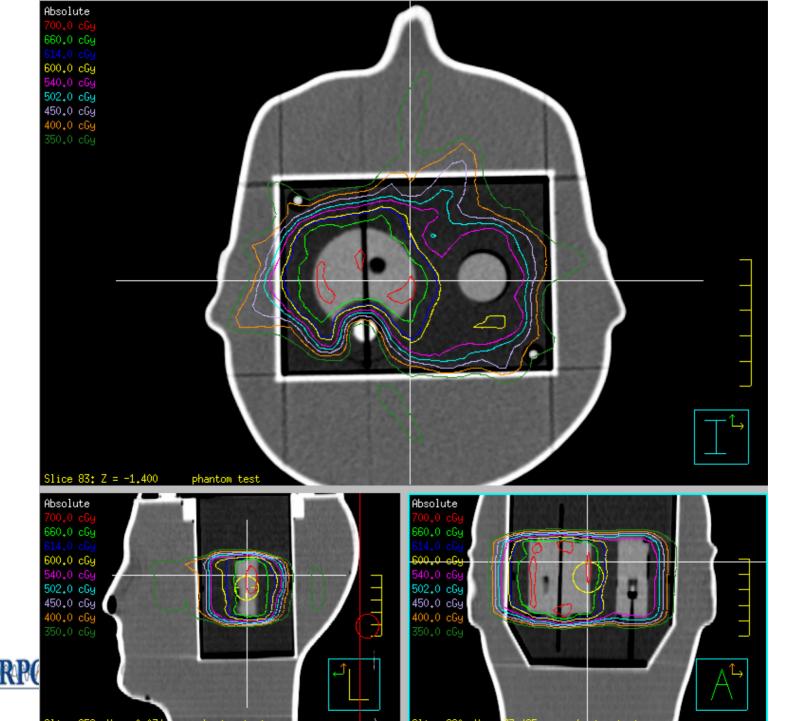
600+ institutions have successfully irradiated an RPC phantom



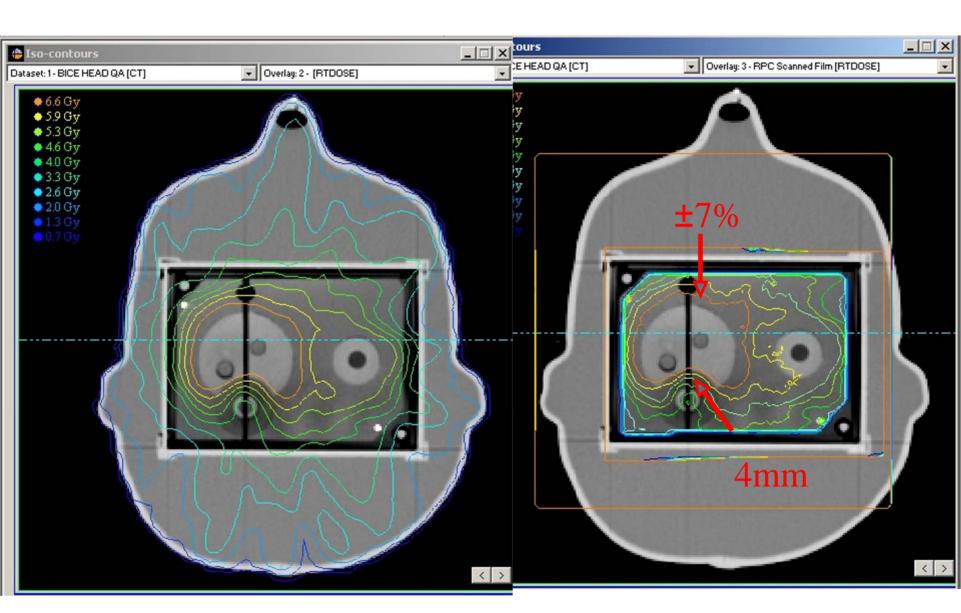








Plan vs. Treatment



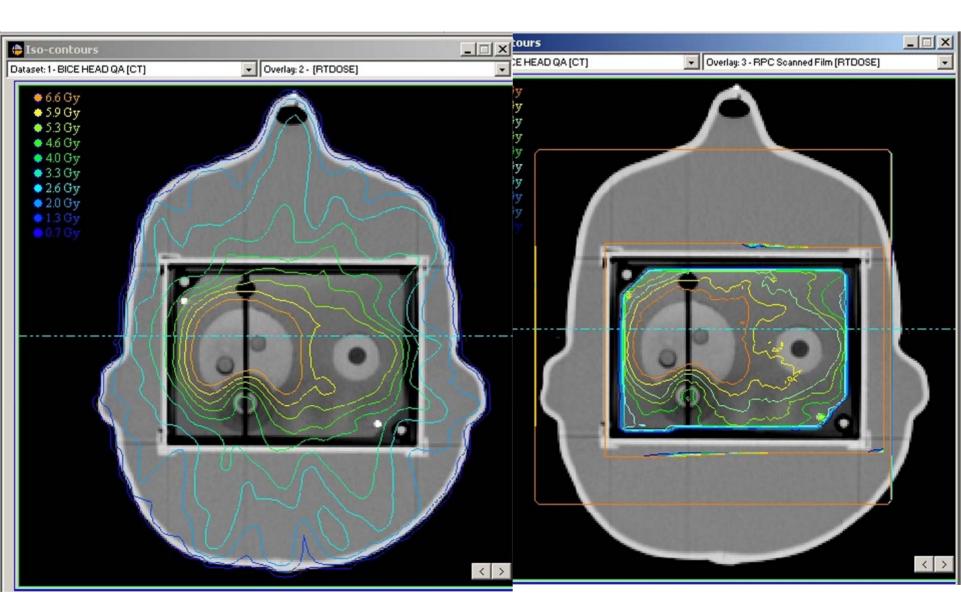
IMRT H&N phantom results

- 558 irradiations were analyzed
- 425 irradiations passed the criteria
 - 70+ institutions irradiated multiple times
- 133 irradiations did not pass the criteria
- 377 institutions are represented

Only 76% of <u>institutions</u> passed the criteria on the first irradiation.

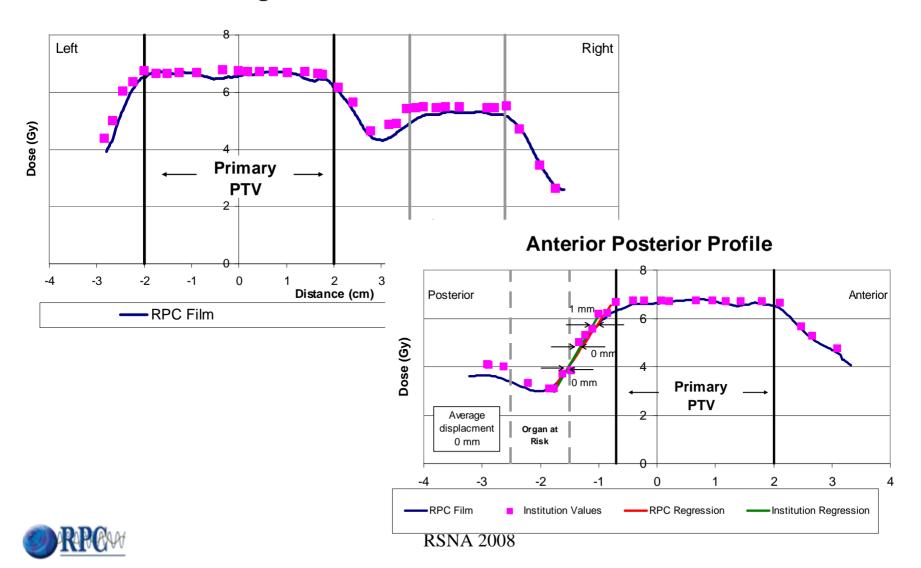


Plan vs. Treatment

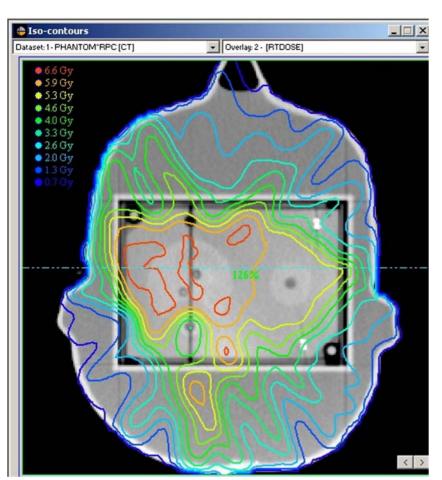


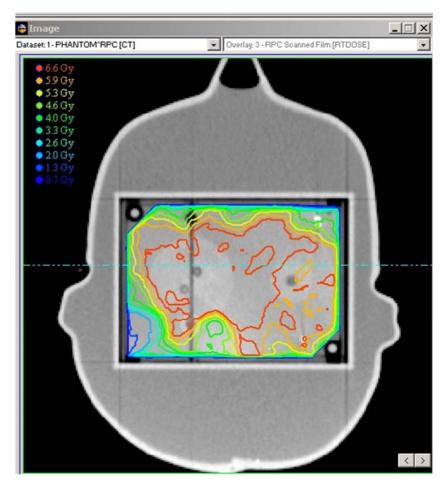
Good HN profile

Right Left Profile



Examples of failures

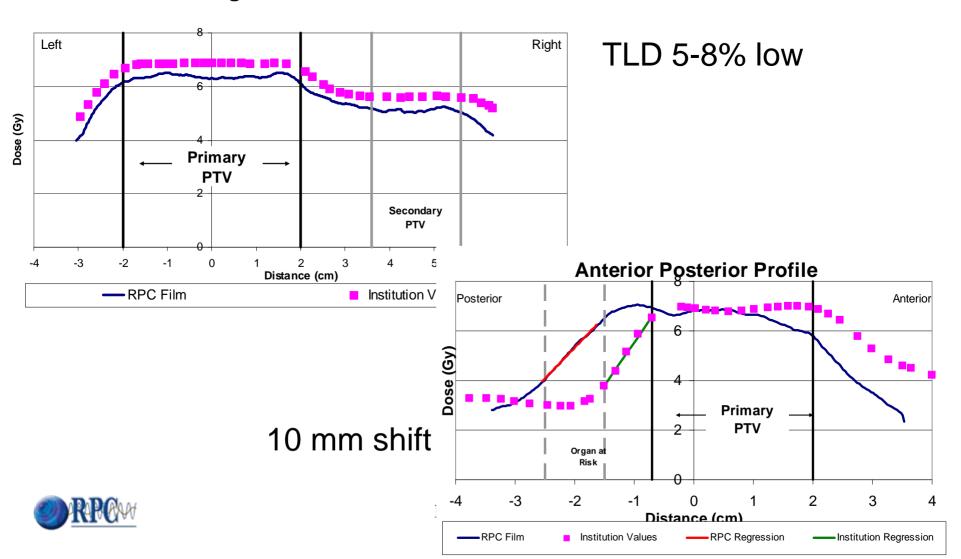




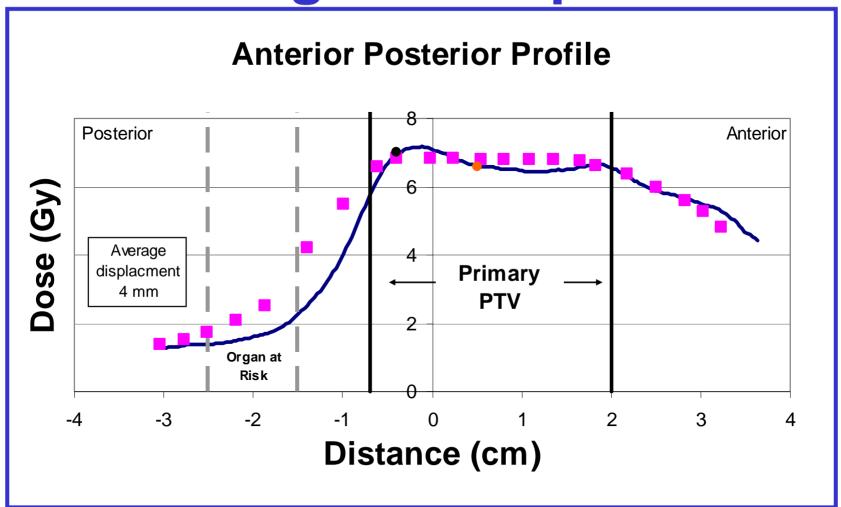


Not so good HN profile

Right Left Profile

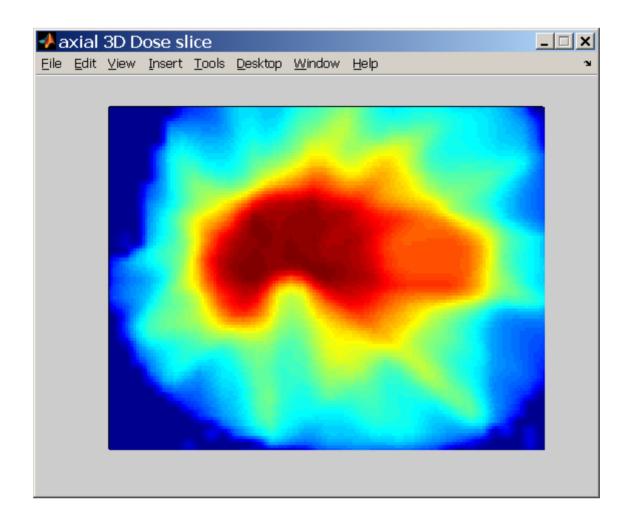


Not so good HN profile



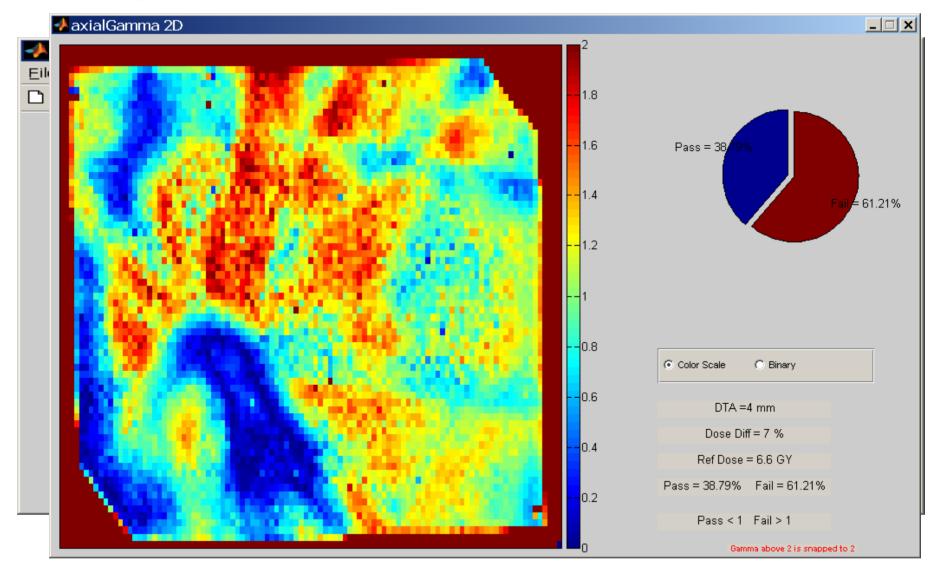


Comparison: Planned vs. Delivered Distribution





Comparison: Planned vs. Delivered Distribution





HN results grouped by accelerator manufacturer

| Linear | Pass | Attompto | Criteria Failed | | | |
|-----------------------------|-------------|----------|-----------------|-----|--------------|--|
| Accelerator Manufacturer | Rate (%) | Attempts | Dose | DTA | Dose and DTA | |
| BrainLab | 100 | 5 | 0 | 0 | 0 | |
| Elekta | 60 | 35 | 11 | 2 | 1 | |
| Siemens | 71 | 56 | 10 | 2 | 4 | |
| TomoTherapy | 73 | 22 | 5 | 1 | 0 | |
| Varian | 80 | 301 | 39 | 8 | 14 | |
| total | | 419 | 65 | 13 | 19 | |



HN results grouped by TPS

| Treatment | Pass Rate (%) | Attempts | Criteria Failed | | |
|--------------------|------------------|----------|-----------------|-----|--------------|
| planning system | | | Dose | DTA | Dose and DTA |
| Corvus | 75 | 32 | 7 | 0 | 1 |
| Eclipse | 85 | 114 | 10 | 4 | 3 |
| Pinnacle | 73 | 168 | 33 | 4 | 8 |
| TomoTherapy | 73 | 22 | 5 | 1 | 0 |
| XiO | 73 | 59 | 7 | 4 | 5 |
| Other | 79 | 24 | 3 | 0 | 2 |
| total | | 419 | 65 | 13 | 19 |



HN results grouped by machine/TPS

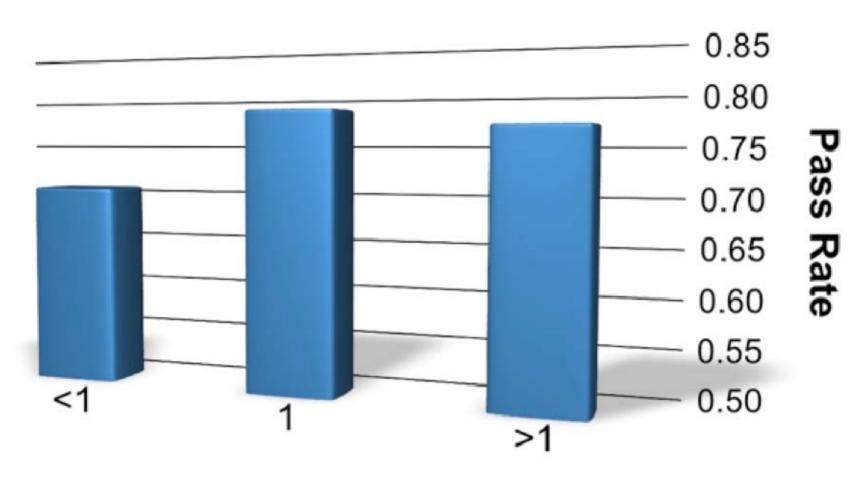
| Manufacturer/TPS | Pass | Attempts | Criteria Failed | | |
|------------------|-----------------|----------|-----------------|-----|--------------|
| Combination | Rate (%) | | Dose | DTA | Dose and DTA |
| Elekta/Corvus | 0 | 1 | 1 | 0 | 0 |
| Elekta/Pinnacle | 67 | 21 | 6 | 1 | 0 |
| Elekta/XiO | 56 | 9 | 2 | 1 | 1 |
| Elekta/Other | 50 | 4 | 2 | 0 | 0 |
| Siemens/Corvus | 88 | 8 | 1 | 0 | 0 |
| Siemens/Pinnacle | 70 | 27 | 5 | 0 | 3 |
| Siemens/XiO | 77 | 13 | 1 | 1 | 1 |
| Siemens/Other | 67 | 6 | 1 | 1 | 0 |
| Varian/Corvus | 73 | 22 | 5 | 0 | 1 |
| Varian/Eclipse | 86 | 110 | 9 | 3 | 3 |
| Varian/Pinnacle | 75 | 121 | 22 | 3 | 5 |
| Varian/XiO | 76 | 37 | 4 | 2 | 3 |
| Varian/Other | 77 | 13 | 1 | 0 | 2 |
| Other | 77 | 26 | 5 | 1 | 0 |
| total | | 418 | 65 | 13 | 19 |

HN results grouped by technique

| IMRT | Pass Rate (%) | Attempts | Criteria Failed | | | |
|--------------|------------------|----------|-----------------|-----|--------------|--|
| technique | | | Dose | DTA | Dose and DTA | |
| Dynamic MLC | 87 | 110 | 9 | 2 | 3 | |
| IMAT | 50 | 12 | 5 | 0 | 1 | |
| Segmental | 74 | 279 | 47 | 10 | 15 | |
| TomoTherapy | 76 | 17 | 3 | 1 | 0 | |
| Experimental | 0 | 1 | 1 | 0 | 0 | |
| total | | 419 | 65 | 13 | 19 | |



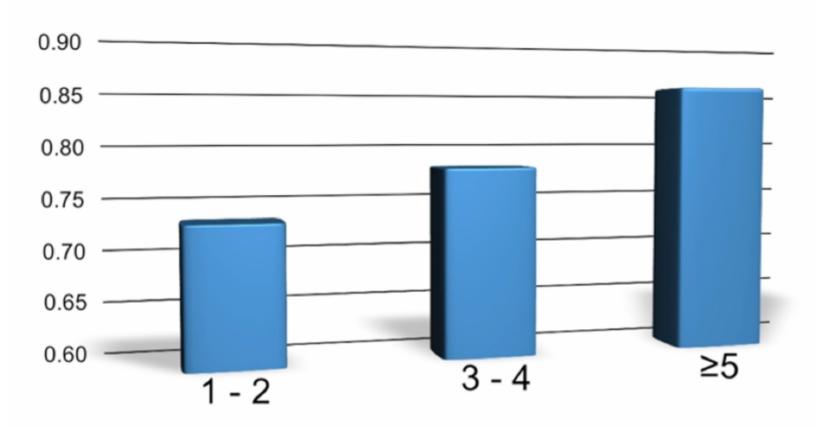
Pass Rate vs. Physicists



Number of Physicists per Machine

Pass Rate


Pass Rate vs. Machines



Number of Machines



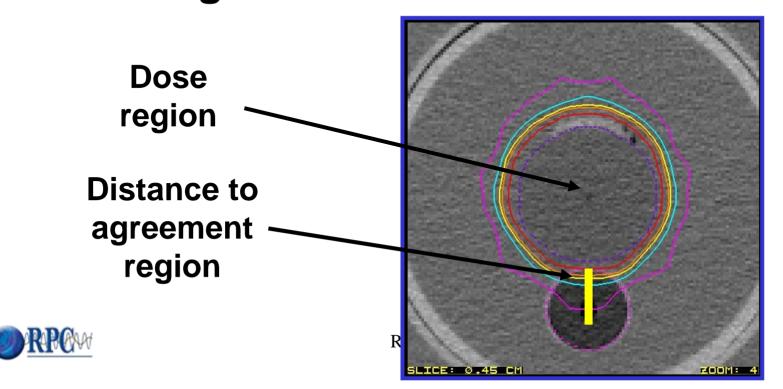
Prostate Phantom





Criteria for credentialing

- RPC/Inst dose in PTV: 0.93-1.07
- distance to agreement in high gradient regions near OARs: ≤ 4 mm



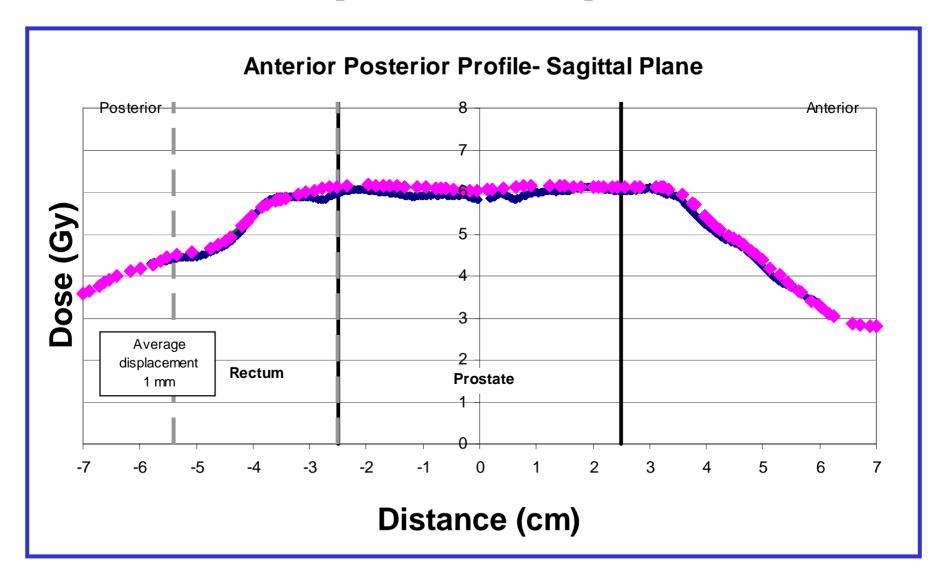
IMRT prostate phantom results

- 93 irradiations were analyzed
- 76 irradiations passed the criteria
 - 7 institutions irradiated multiple times
- 17 irradiations did not pass the criteria
- 85 institutions are represented

Only 79% of <u>institutions</u> passed the criteria on the first irradiation.

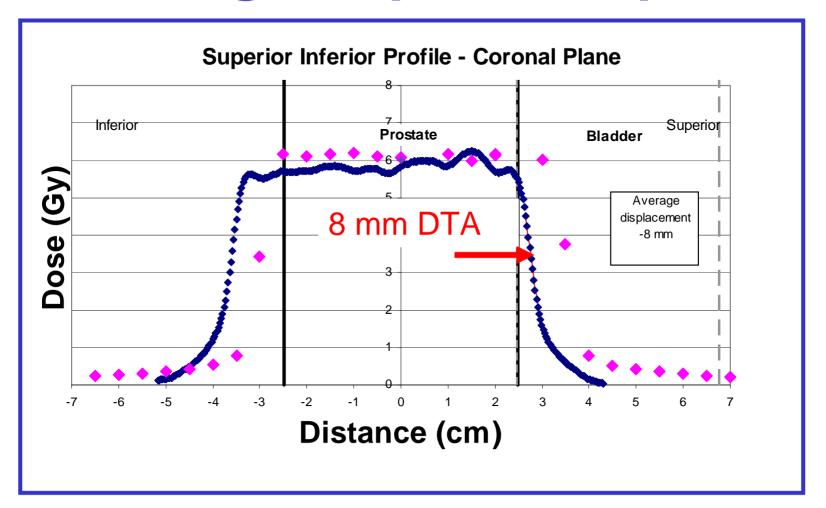


Good prostate profile





Not so good prostate profile





Explanations for Failures

| Explanation | Minimum # of occurrences |
|--|--------------------------|
| Incorrect output factors in TPS | 1 |
| Incorrect PDD in TPS | 1 |
| IMRT plan that exceeds accel capabilities | 3 |
| Software error | 1 |
| Inadequacies in beam modeling at leaf ends (Cadman, et al; PMB 2002) | 14 |
| QA technique | 3 |
| Errors in couch indexing with Peacock system | 3 |
| Equipment performance | 2 |
| Setup errors | 7 |



Conclusions

- The RPC's IMRT phantoms provide a comprehensive evaluation of IMRT for clinical trials
- QA of IMRT is important!




The investigation was supported by PHS grants CA10953 and CA81647 awarded by the NCI, DHHS.

http://rpc.mdanderson.org/rpc/







Thank you!

